



For more information or to place an order call 1-800-461-5581 or visit napoleonfireplaces.com

EFC32

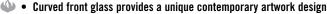
Curved Wall Mount Electric Fireplace

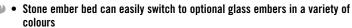
An electric fireplace with a clean, crisp contemporary design and all the convenience of simply hanging, plugging it in and enjoying! The EFC32 features a sleek, curved bay glass front and a modern stone ember bed. The option of switching the stones to a decorative glass ember bed is available.

The EFC32 comes complete with a 110V heater featuring three settings and a convenient hand-held remote control that controls heat output and flame intensity.

The ultra thin design allows a minimal 6" protrusion from the wall. Perfect for creating the ultimate relaxing retreat in any room.

Napoleon® Exclusive Features





• Sleek, thin design protrudes only 6" from wall

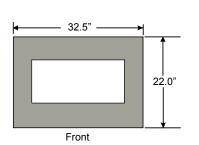
• Convenient on/off remote control that controls heat output and flame intensity comes standard

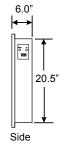
Napoleon® Options/Accessories

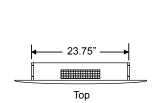
Media and media enhancement kits of coloured glass are available

Installation

- Plugs into a standard 120V electrical outlet
- Easily hangs on the wall with a built-in bracket
- Suitable for bathrooms, bedrooms and bed sitting rooms







Model	BTU'S	Watts	Height		Width		Depth	Mobile Home	Blower
			Front	Back	Front	Back	Full	Certified	
EFC32	5,000	1500	22"	20 1/2"	32 1/2"	23 3/4"	6"	Yes	Standard

Line dimensions and measurements are to be used as a guide only. Please consult your installation manual for updated and precise measurements before proceeding to install or frame your Napoleon® Fireplace. Tested in Canada and the U.S. to CSA C22.2 46/ UL1278.



Right and Cover: EFC32 with standard stone ember bed

Features/Options/Accessories



Modern Stone Ember Red

The standard white stones complement the contemporary design of the fireplace. Optional coloured and clear glass are available to switch out the river rocks for a sparkling, elegant effect (shown below).



Media Enhancement Kits Available in amber, black, clear, blue and red.

Remote

Convenient on/off remote, controlling heat output and flame intensity, comes standard with the unit



Consult your owner's manual for complete installation instructions, accurate framing dimensions and proper clearances to combustible material. Check all local and national building code regulations. All specifications are subject to change without prior notice due to on-going product improvements. Products may not be exactly as shown. Napoleon® is a registered trademark of Wolf Steel Ltd. Patent U.S. 5.307.801, 75054- Can. 2.073.411, 2.082.915, 74589 © Wolf Steel Ltd.







• 24 Napoleon Road, Barrie, Ontario, Canada L4M 4Y8

7200 Trans Canada Highway, Montreal, Quebec, Canada H4T 1A3

